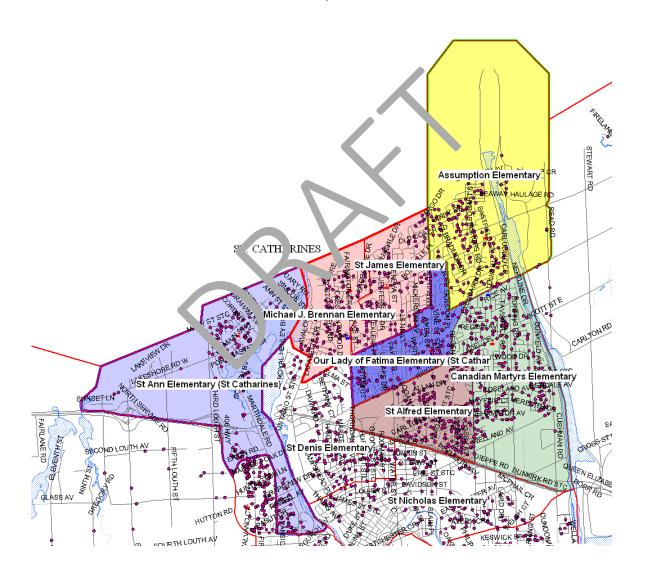


SCENARIOS FOR CONSIDERATION

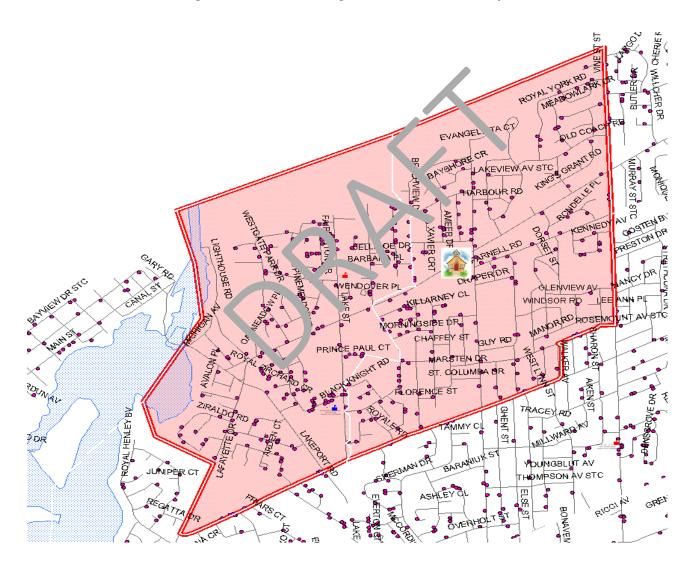
SCENARIO 1 – STATUS QUO

(with consolidated Michael J. Brennan/St. James Catholic Elementary Schools)



SCENARIO 1 – STATUS QUO

(with consolidated Michael J. Brennan/St. James Catholic Elementary Schools with grandfathering as of February 1, 2012)



BUILDING UTILIZATION

SCENARIO 1 – STATUS QUO

(with consolidated Michael J. Brennan/St. James Catholic Elementary Schools with grandfathering as of February 1, 2012)

ENROLMENT SURPLUS SPACES

School Name	Capacity
ASSUMPTION	340
CANADIAN MARTYRS	495
OUR LADY FATIMA, V	282
ST ALFRED	472
ST ANN	397
CONSOLIDATED ST. JAMES/MJB	259

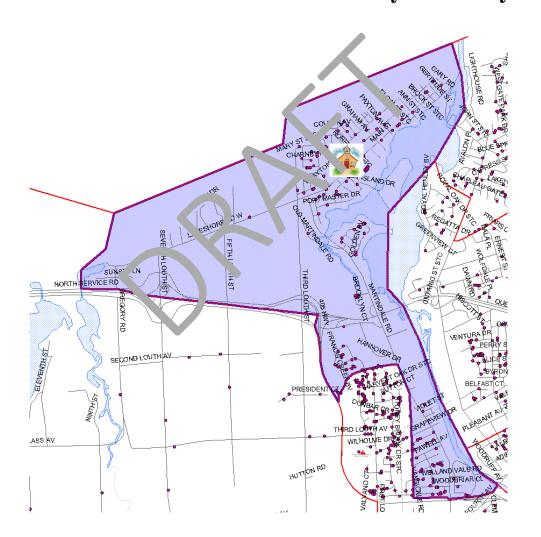
2014/	2017/	2020/	2023/	2026/
2015	2018	2021	2,524	`027
223	215	215	ME	210
437	075	414	411	404
148	15.	166	73	175
484	548	25	535	523
296	288	287	282	276
337	325	315	311	304

7	2017/	2020/	2023/	2026/
2015	2018	2021	2024	2027
66%	63%	63%	63%	60%
88%	85%	84%	83%	82%
52%	55%	59%	61%	62%
103%	116%	117%	113%	111%
75%	73%	72%	71%	70%
130%	125%	122%	120%	117%

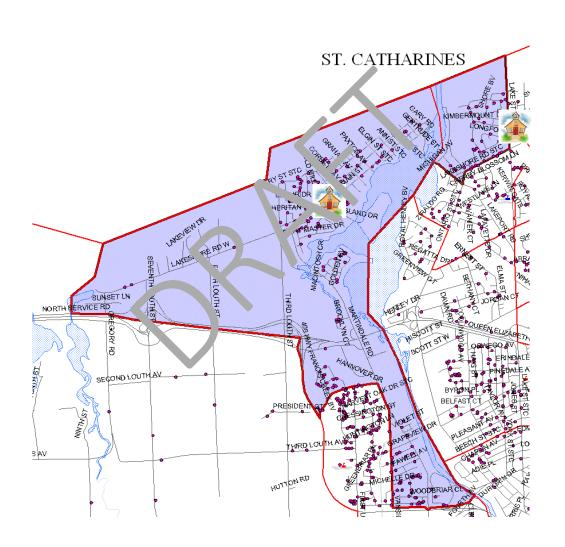
2014/	2017/	2020/	2023/	2025/
2015	2018	2021	2024	2026
117	125	125	125	127
58	76	81	84	91
134	127	116	109	107
-12	-76	-79	-63	-51
101	109	110	115	121
-78	-66	-56	-52	-45

Consolidated Michael J. Brennan/St. James
Catholic Elementary Schools and
revised boundaries with St. Ann Catholic
Elementary and Assumption Catholic
Elementary Schools

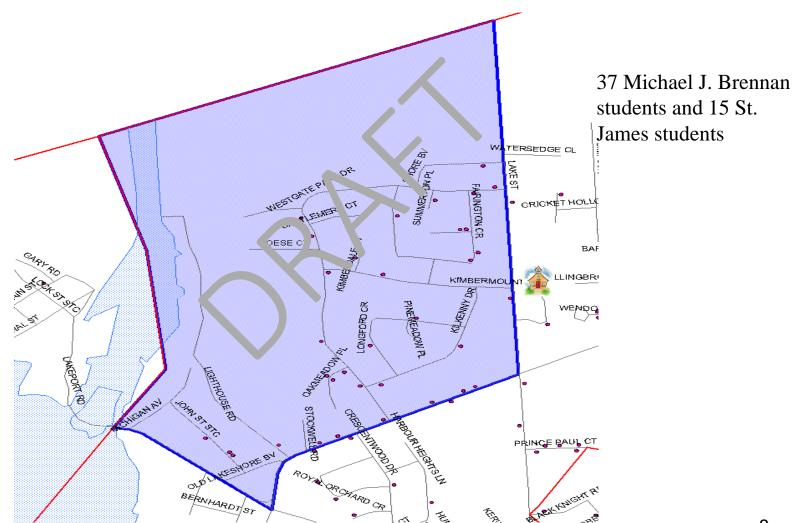
Consolidated Michael J. Brennan/St. James Catholic Elementary Schools and revised boundaries with St. Ann Catholic Elementary School Current St. Ann Catholic Elementary Boundary



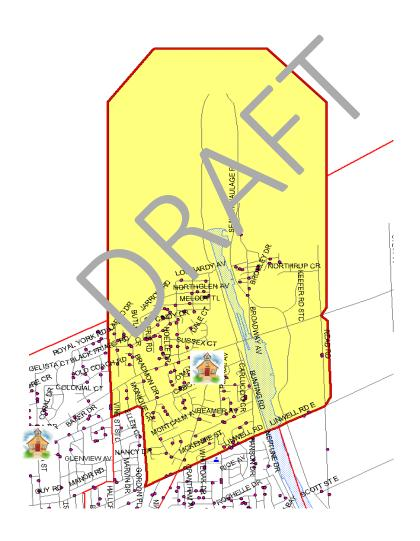
SCENARIO 2 Revised St. Ann Catholic Elementary School Boundary



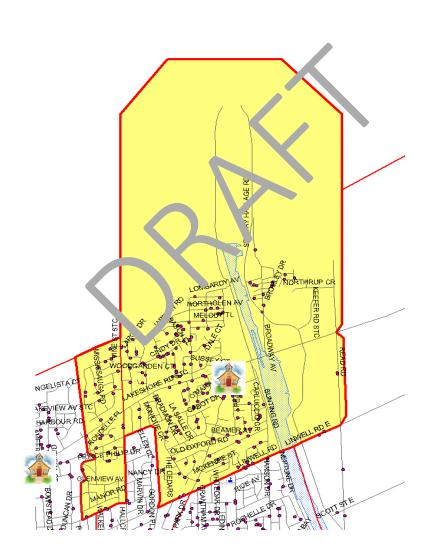
Consolidated Michael J. Brennan/St. James Catholic Elementary School Area of Change to St. Ann Catholic Elementary School



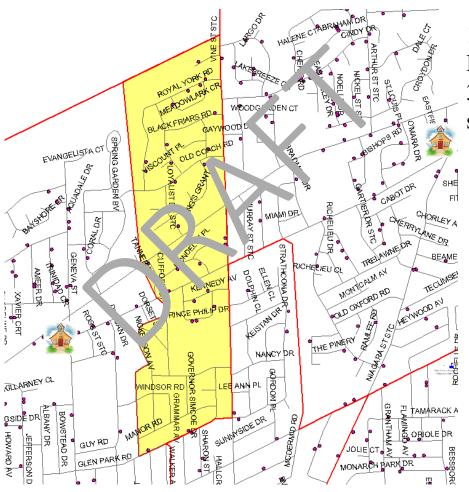
Current Assumption Catholic Elementary School Boundary



Revised Assumption Catholic Elementary School Boundary

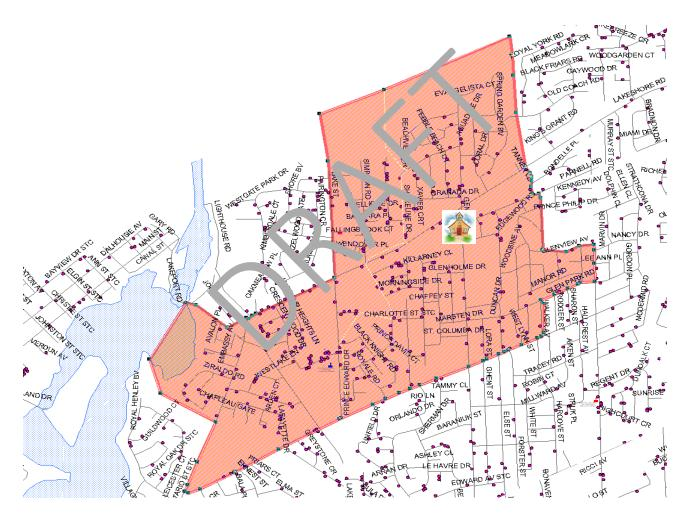


Area of Change to Assumption Catholic Elementary School



1 Michael J.
Brennan student and
35 St. James
students

Revised Consolidated Michael J. Brennan/St. James Catholic Elementary School with proposed boundary changes



BUILDING UTILIZATION

SCENARIO 2

Consolidated Michael J. Brennan/St. James Catholic Elementary Schools and revised boundaries with St. Ann Catholic Flementary and Assumption Catholic Elementary Schools

ENROLMENT UTILIZATION SURPLUS SPACES

School Name	Capacity
ASSUMPTION	340
STANN	397
CONSOLIDATED ST. JAMES/MJB	259

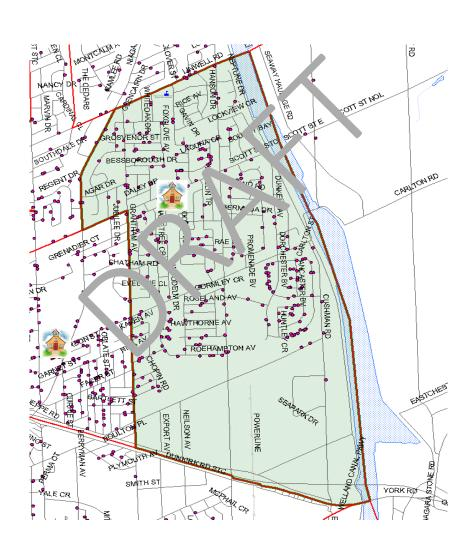
2014/ 2015	2017/ 2018	2020/ 2021	2,523/ 2,71	. 726/ 2027
234	<u> 2</u> 37	247	250	247
306	300	300	.94	288
322	294	202	251	245

1	2014/	2017/	2020/	2023/	2026/
	2015	2018	2021	2024	2027
	69%	70%	73%	74%	73%
	77%	76%	76%	74%	70%
	124%	114%	101%	97%	95%

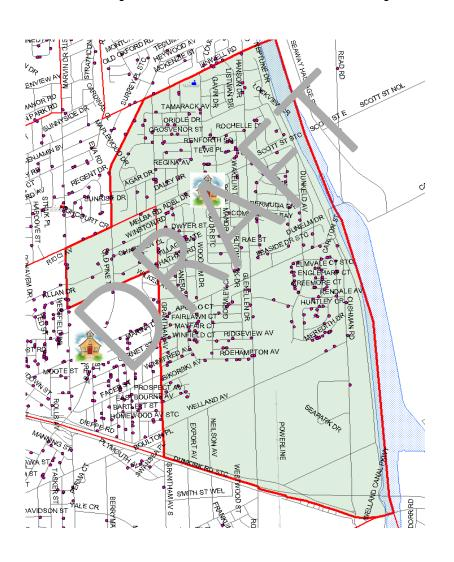
2014/	2017/	2020/	2023/	2026/
2015	2018	2021	2024	2027
106	103	93	90	93
91	97	97	103	108
-63	-35	-3	8	12

Revised boundaries between Canadian Martyrs
Catholic Elementary and St. Alfred Catholic
Elementary Schools

Current Canadian Martyrs Catholic Elementary School Boundary



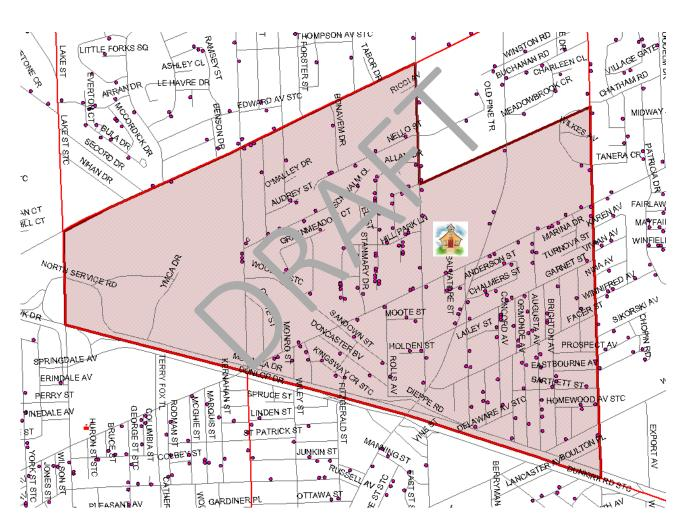
Revised Canadian Martyrs Catholic Elementary School Boundary



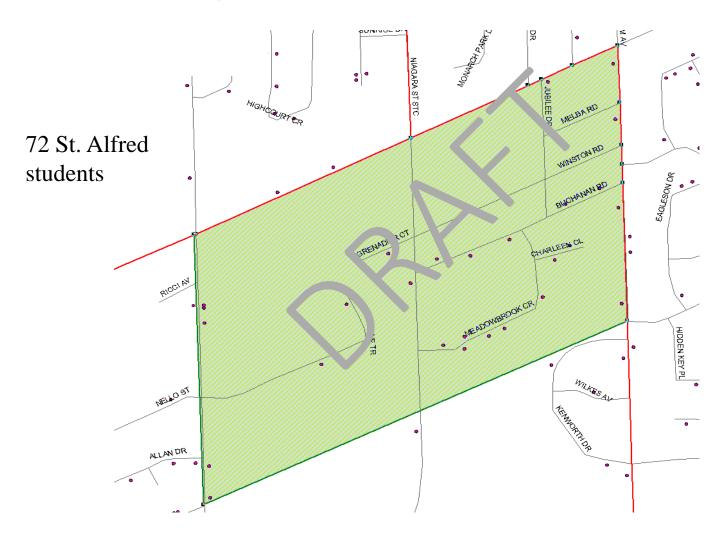
Current St. Alfred Catholic Elementary School Boundary



Revised St. Alfred Catholic Elementary School Boundary



Area of Change to Canadian Martyrs Catholic Elementary School



BUILDING UTILIZATION

SCENARIO 3

Revised boundaries between Canadian Martyrs Catholic Elementary and St. Alfred Catholic Elementary Schools

ENROLMENT 511LIZATION

SURPLUS SPACES

School Name	Capacity
CANADIAN MARTYRS	495
ST ALFRED	472

2014/				ZL 76/
2015	2018	2021	2024	₹027
513	5,75	500	4. 7	487
407	448	54	423	413

		2020/ 2021		2026/ 2027
104%	102%	101%	100%	98%
86%	95%	94%	90%	88%

			2023/ 2024	
-18	-11	-5	-2	6
65	24	29	49	56